

# **POINT OF SALE STATION**



### **FEATURES**:

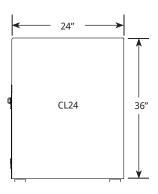
- 304 Stainless Steel Welded and Polished Top Assembly, Apron, Ends, Cabinet Door, and Splashes
- Locking Louvered Door for Ventilation
- 1 1/2" Grommet on Top for Cords
- Splash Guards on Left and Right
- Die-Cast Heavy Duty 6" Stainless Steel Equipment Legs with Adjustable Feet
- Open Area on Back of Unit to Run Cords

### MODEL NUMBERS:


Description	Model
Point of Sale	CL18POS
	CL24POS

## POINT OF SALE STATION

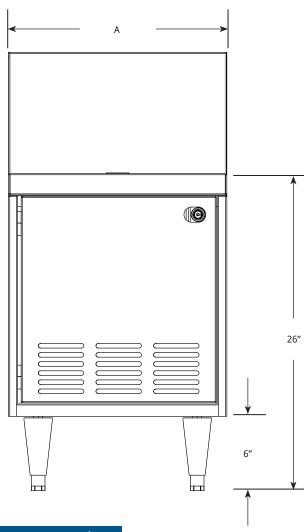
### SIDE VIEW:



### TOP VIEW:



### FRONT VIEW:



Model	Α
CL18POS	18
CL24POS	24

LaCrosse has a policy of continous product improvement, and reserves the right to change design and specifications without notice.